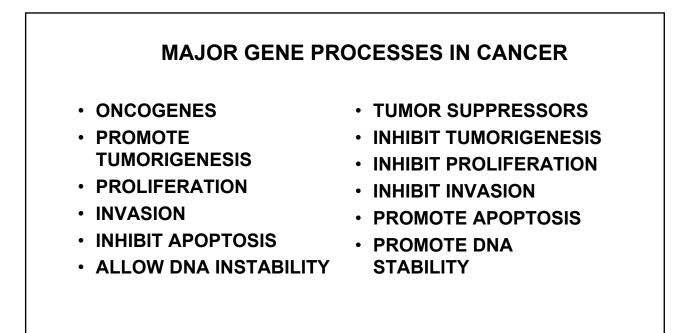
GENETIC TESTING IN LUNG CANCER Gillian Howell PhD, CTR,

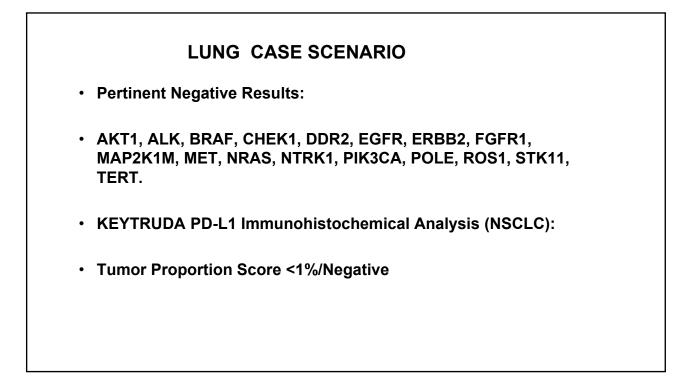
Tumor Registry, NE Methodist Hospital, Omaha NE

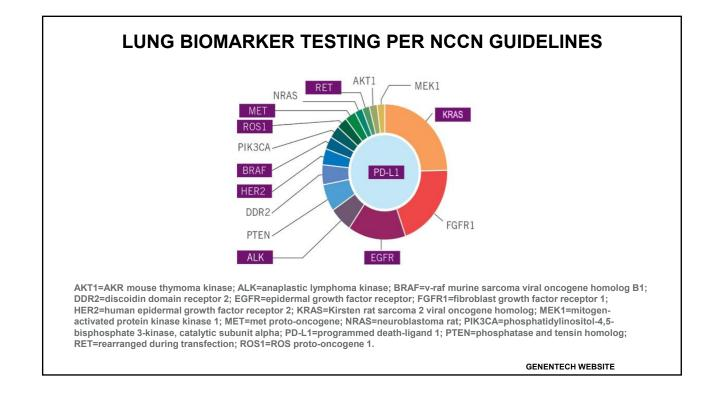
CANCER: ORGAN SPECIFIC DISEASE TO GENETIC DISEASE PRIOR TO THE DEVELOPMENT OF FIELD OF GENETICS, CANCER CONSIDERED AN ORGAN SPECIFIC DISEASE WE CHARACTERIZE OF TUMOR BY SIZE, GRADE AND INVASIVENESS, LNS, REGIONAL SPREAD OR DISTANT METSTASIS- STAGING IN STAGING TRY TO GROUP CANCER CHARACTERISTICS INTO GROUPS WITH SIMILAR PROGNOSIS DOES NOT INFORM ABOUT THE INTRINSIC "AGGRESSIVENESS" CHARACTERISTICS OF THE TUMOR MOLECULAR STUDIES INFORM "PERSONALIZED" TREATMENTS

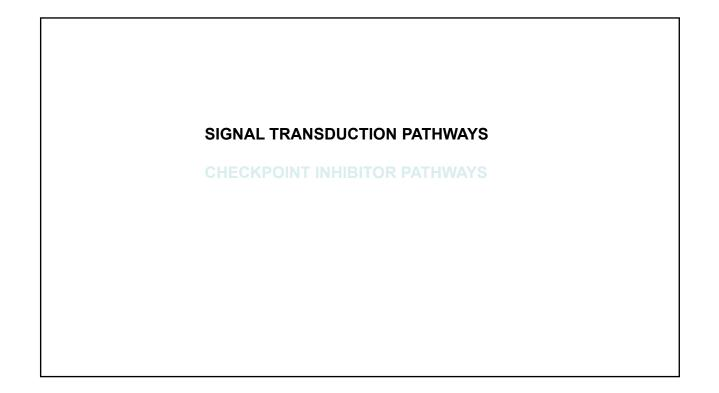


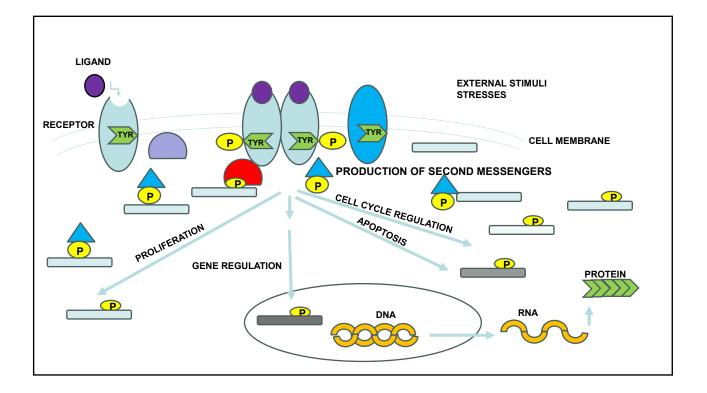


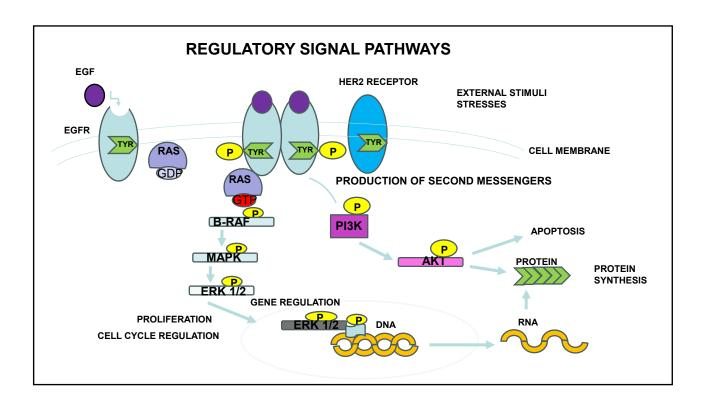
- HOWEVER, WHAT ARE WE CODING AND WHY IS IT IMPORTANT?
- COLLECT DATA FOR RESEARCHERS TO ID LINKS BETWEEN SPECIFIC GENE MUTATIONS
- IDENTIFY VIABLE GENETIC TARGETS SPECIFIC MUTATIONS IN SPECIFIC CANCERS
- HOW NEW THERAPIES PERFORMING IN THE PRESENCE OF THESE MUTATIONS
- INFORM TREATMENT GUIDELINES
- LUNG CANCER WAS AMONG FIRST CANCERS WHERE TARGETED THERAPIES
- WERE TESTED

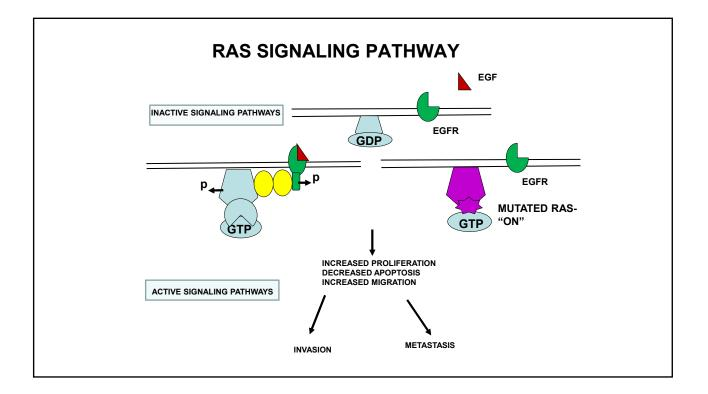


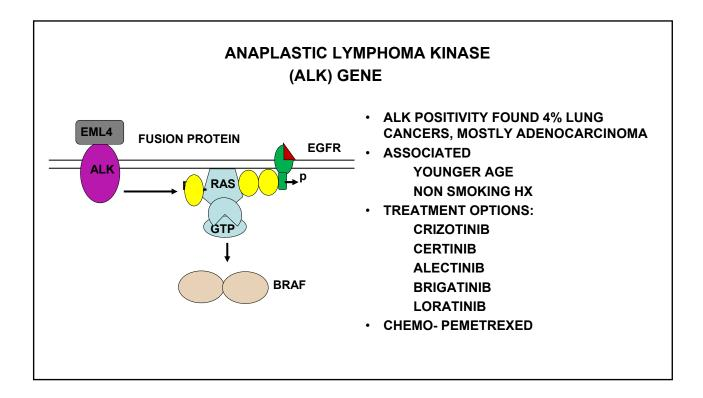


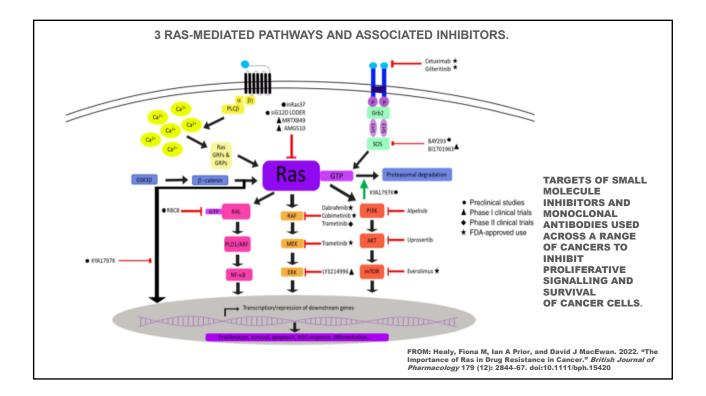


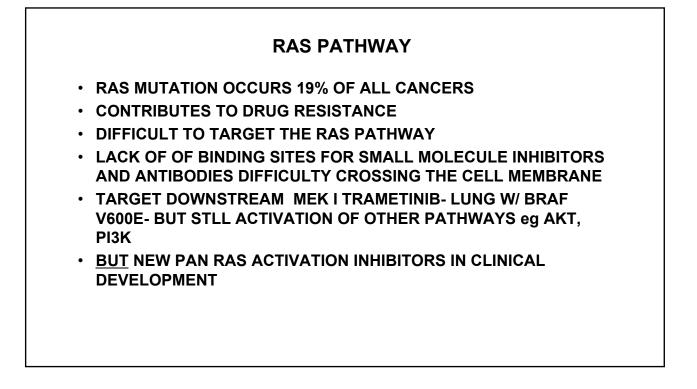


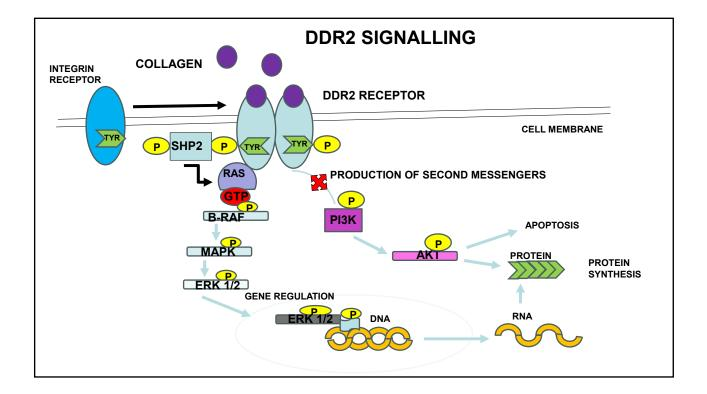


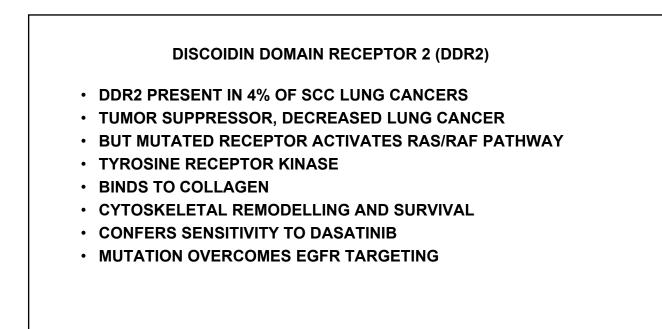


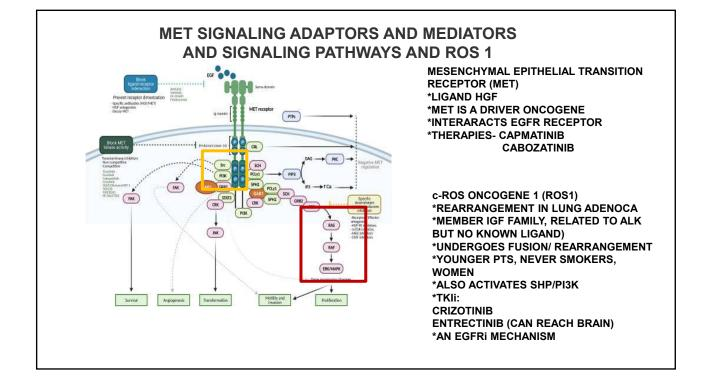


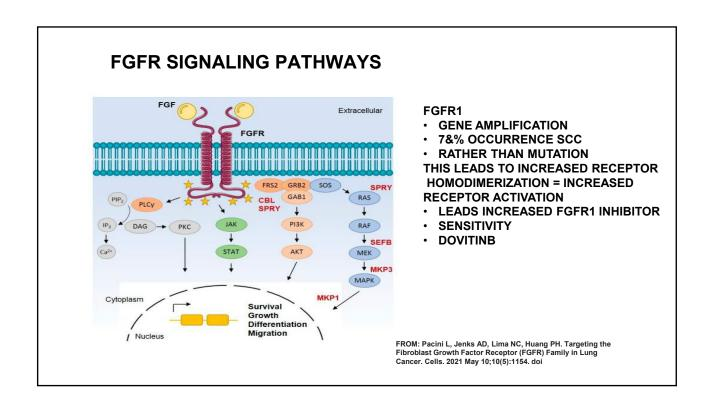


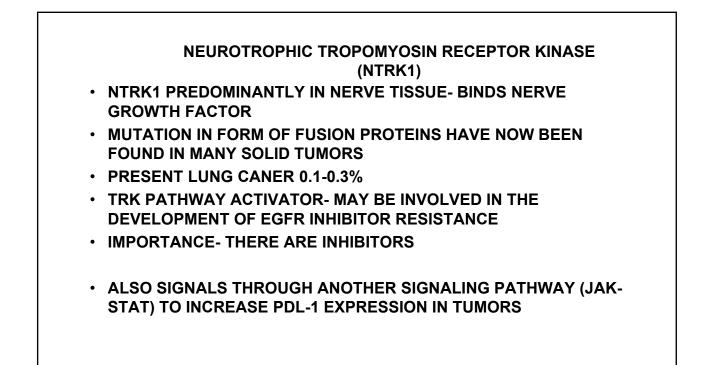


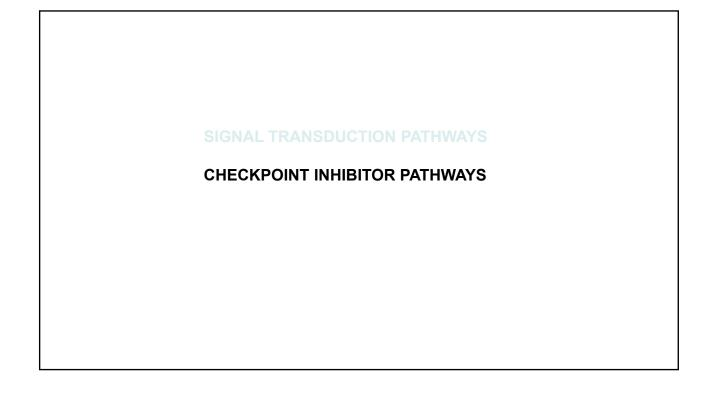


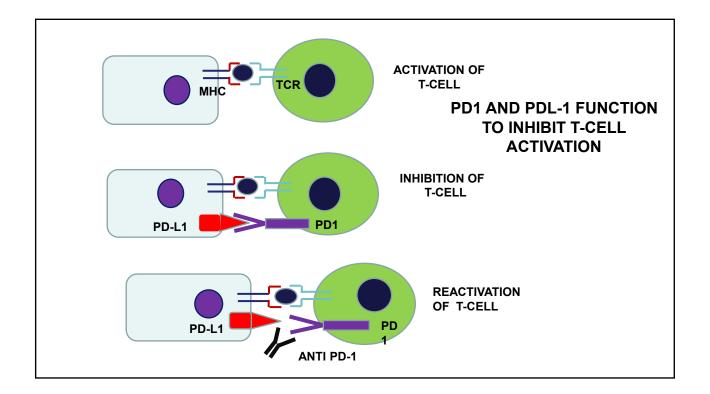


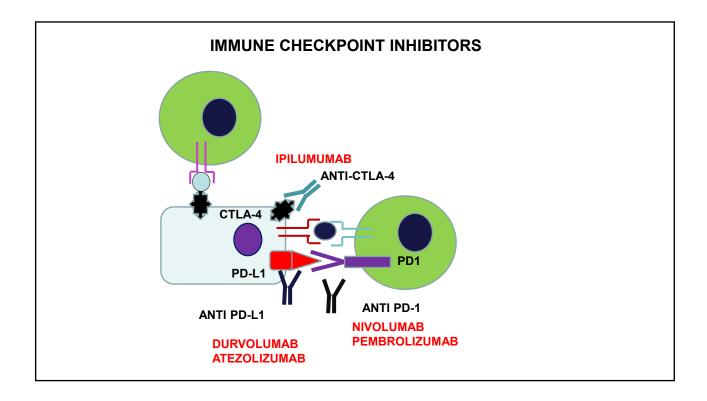


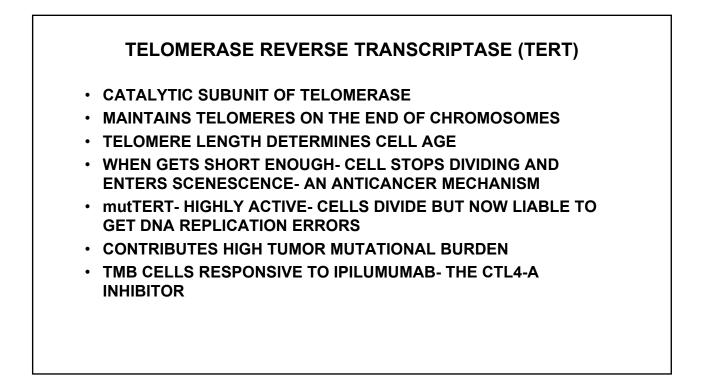


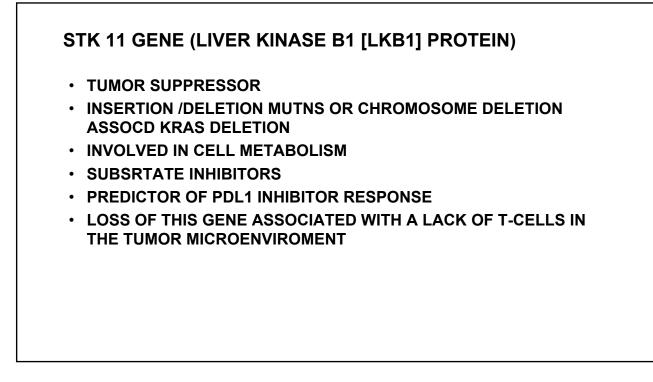










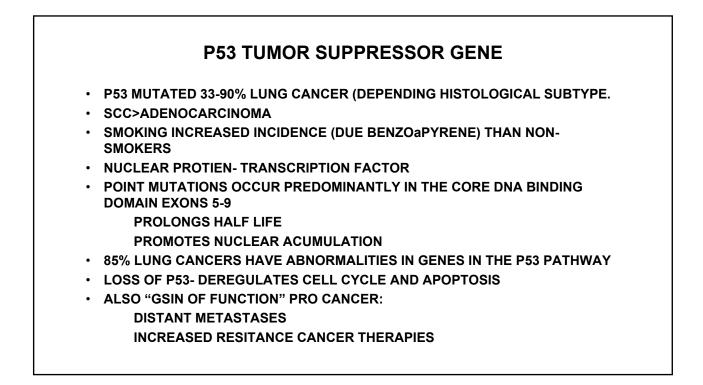


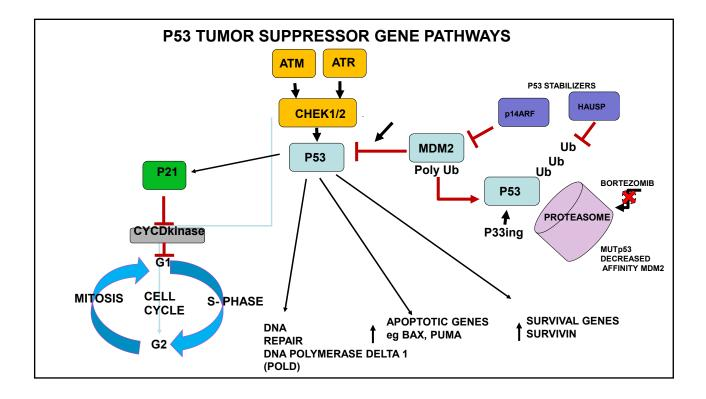
THE DNA POLYMERASE EPSILON (POLE) GENE

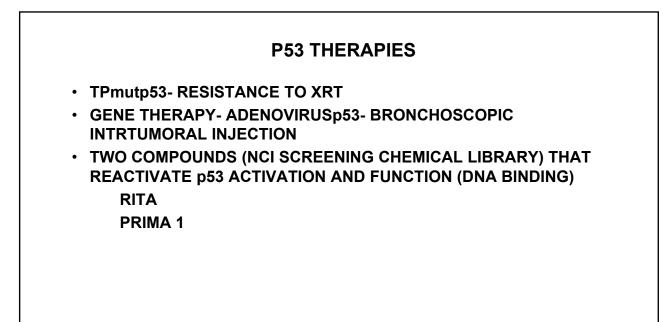
- ENCODES A SUBUNIT OF DNA POLYMERASE
- MUTATION OCCURS 3-4% NSCLC- ADENOCARCINOMA
- MUTATION IS ASSOCIATED WITH FAVORABLE PROGNOSIS

ASSOCIATED:


HIGH TUMOR MUTATION BURDEN (TMB) HIGH INFILTRATION OF T-CELLS INTO THE TUMOR MICROENVIROMENT







	CONCLUSIONS
LUNG • HOWE THE C SIGNA • GENE	ETED THERAPIES HOLD PROMISE IN THE TREATMENT OF CANCER EVER, THERE ARE CHALLENGES GIVEN THE ABILITY OF ANCER TO ACQUIRE NEW MUTATIONS AND SWITCH ALING PATHWAYS TIC TESTING INFORMS BOTH INITIAL AND SUBSEQUENT IMENTS



Pacini L, Jenks AD, Lima NC, Huang PH. Targeting the Fibroblast Growth Factor Receptor (FGFR) Family in Lung Cancer. Cells. 2021 May 10;10(5):1154. doi: 10.3390/cells10051154. PMID: 34068816; PMCID: PMC8151052.

Gendarme S, Bylicki O, Chouaid C, Guisier F. ROS-1 Fusions in Non-Small-Cell Lung Cancer: Evidence to Date. Curr Oncol. 2022 Jan 28;29(2):641-658. doi: 10.3390/curroncol29020057. PMID: 35200557; PMCID: PMC8870726.

Garcia-Robledo JE, Rosell R, Ruíz-Patiño A, Sotelo C, Arrieta O, Zatarain-Barrón L, Ordoñez C, Jaller E, Rojas L, Russo A, de Miguel-Pérez D, Rolfo C, Cardona AF. KRAS and MET in non-small-cell lung cancer: two of the new kids on the 'drivers' block. Ther Adv Respir Dis. 2022 Jan-Dec;16:17534666211066064. doi: 10.1177/17534666211066064. PMID: 35098800; PMCID: PMC8808025.

Mogi A, Kuwano H. TP53 mutations in nonsmall cell lung cancer. J Biomed Biotechnol. 2011;2011:583929. doi: 10.1155/2011/583929. Epub 2011 Jan 18. PMID: 21331359; PMCID: PMC3035360.

Salomao N, Karakostis K, Hupp T, Vollrath F, Vojtesek B, Fahraeus R. What do we need to know and understand about p53 to improve its clinical value? J Pathol. 2021 Jul;254(4):443-453. doi: 10.1002/path.5677. Epub 2021 May 6. PMID: 33826155.

Pierce, B.A. (2008) Genetics: A Conceptual Approach (Freeman Press)

Hallberg B, Palmer RH. The role of the ALK receptor in cancer biology. Ann Oncol. 2016 Sep;27 Suppl 3:iii4-iii15. doi: 10.1093/annonc/mdw301. PMID: 27573755.